

**TUNDRA 4X4** DESC.:

**LIMITED CREWMAX 5.5** 

**5TFWA5DB4SX311313** 

YR/MDL: 2025/8372A

CELESTIAL SILVER/S-BLACK (01J9/21)FINAL ASSEMBLY POINT: SAN ANTONIO, TEXAS, U.S.A.

### **GOVERNMENT 5-STAR SAFETY RATINGS**

#### Overall Vehicle Score

Based on the combined ratings of frontal, side and rollover. Should ONLY be compared to other vehicles of similar size and weight.

Frontal Crash

Driver

Passenger

Based on the risk of injury in a frontal impact. Should ONLY be compared to other vehicles of similar size

Side Front seat Crash

Rear seat

Based on the risk of injury in a side impact.

### Rollover

Based on the risk of rollover in a single-vehicle crash.

Star ratings range from 1 to 5 stars (★★★★★) with 5 being the highest. Source: National Highway Traffic Safety Administration (NHTSA) www.safercar.gov or 1-888-327-4236

**Fuel Economy** 

combined city/hwy

Annual fuel COST

## **Fuel Economy and Environment**

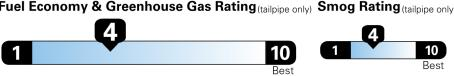
**MPG** 

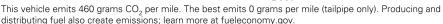
Std Pickups range from 12 to 84 MPG.

The best vehicle rates 140 MPGe.

\*\*\*

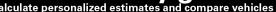
**5.3** gallons per 100 miles





Actual results will vary for many reasons, including driving conditions and how you drive and maintain your vehicle. The average new vehicle gets 28 MPG and costs \$9,500 to fuel over 5 years. Cost estimates are based on 15,000 miles per year at \$3.50 per gallon. MPGe is miles per gasoline gallon equivalent. Vehicle emissions are a significant cause of climate change and smog.

fueleconomy.gov
Calculate personalized estimates and compare vehicles











10

### STANDARD EQUIPMENT

UNLESS REPLACED BY OPTIONAL EQUIPMENT

### MECHANICAL & PERFORMANCE

- i-FORCE Twin-Turbo V6, DOHC 24V with Dual VVT-i, 389 hp/479 lb-ft
- 10-Spd Auto Trans with Sequential Shift
   Drive Mode Select with TOW/HAUL Modes - 4WDemand Part-Time 4WD w/Elec Controlled Transfer Case and Auto Limited Slip Diff
- Multi-Link Rear Suspension
   Tow Rovr Hitch w/Integ 4/7-Pin Connector
  SAFTY & Connector
  Toward Connector
  SAFTY & Connector
  Toward Connector
- Toyota Safety Sense 2.5 w/Pre-Collision Sys w/Pedestrian Detection, Full-Speed Range Dynamic Radar Cruise Control, Lane Departure Alert w/Steering Assist Lane Tracing Assist, Automatic High Beams, Road Sign Assist
- Trailer Brake Cont & Trailer Sway Cont - Blind Spot Monitor w/RCTA
- Connected Services Capable. 4G network dependent. See Toyota.com for details.
- exterior

   20-in. Alloy Wheels

   Aluminum-Reinforced Composite Bed
   LED Headlights with DRLs and Manual
  Leveling Adjustment
  INTERIOR
- 14-in. Toyota Audio Multimedia w/ 9-Speakers, Wireless Apple CarPlay
- and Android Auto Compatibility - SiriusXM w/3-Month Trial
- 12.3-in. Digital Meter
- Dual Zone Automatic Climate Control
- Smart Key System with Push Button Start SofTex-Trimmed & Way Power-Adj\_05-06 13:22:22 (UTC)
- Heated and Ventilated Front Seats
- 60/40 Split, Fold-Up Rear Seats with Under-Seat Storage Compartment
- Power Vertical Rear Window

For Full Product Details:

Please Visit Toyota.com/Tundra \*\*\*Full Tank of Gas\*\*\*

# **Gasoline Vehicle**

You spend

more in fuel costs over 5 years

compared to the average new vehicle.

1,945.00

\$63,598.00

BASE MANUFACTURER'S SUGGESTED RETAIL PRICE \$57,305.00 **OPTIONAL EQUIPMENT** 

50 State Emissions

TRD Off-Road Package -

**Amplifier** 

JBL 12-Speaker Premium Audio

all-terrain tires, TRD grille, "TRD OFF-ROAD" bed-side decal, off-road

Premium Audio Including Subwoofer &

Includes 20-in. TRD alloy wheels with

suspension with Bilstein shocks, skid

plates, mud guards, red TRD engine start

button, TRD leather-wrapped shift knob,

Multi-Terrain Select (MTS), Crawl Control

(CRAWL), and Downhill Assist Control (DAC)

aluminum sport pedals, electronically

controlled locking rear differential,

Power tilt/slide panoramic roof

with power sunshade

All Weather Floor Liners

LB. Non-Skid Spray-On Bed Liner Owner's Portfolio

\$65,543.00

Manufacturer's suggested retail price excludes delivery processing and handling fees, license and title fees applicable federal, state and local taxes, and dealer and distributor options and accessories

Delivered by Truck to: 26023 PREMIER TOYOTA 2600 S WILLOW & I-80 P.O. BOX 1343 NORTH PLATTE

TML1E1N1S0F0W0

565.00

3,580.00

1,350.00

MANUFACTURER'S SUGGESTED RETAIL PRICE

DELIVERY, PROCESSING AND HANDLING FEE

**TOTAL SUGGESTED RETAIL PRICE**